

CONTACT YOUR AUTHORISED LOCAL FUSO DEALER OR VISIT FUSO.COM.AU



DAIMLER

### THE BEST JUST GOT BETTER

With a longstanding history of being Australia's favourite light-duty bus, the next generation of Fuso Rosa continues to raise the bar in safety, reliability and overall driving experience.

From its Euro 6 engine up front to its reversing camera out back, the all-new Rosa brings with it a suite of active safety systems and performance features to ensure you get the job done with absolute confidence and ease.

Available in 22 or 25 seat configurations, manual and auto transmission plus a range of trim options – there's a Fuso Rosa fit for the job.

And if that wasn't enough, the all-new Rosa is backed by our class-leading 5year/200,000km warranty<sup>\*</sup> and extended 15,000km service intervals – keeping you on the road for longer and costing you less.





# THINKING SAFETY? THINK ROSA

When you're in the business of transporting people from A to B, you understand that getting everyone to their destination safely is the priority. Which is why class-leading safety is standard across all Rosa models.



## ALWAYS READY, EVEN IF YOU'RE NOT

We're not always ready to react, that's why the all-new Rosa comes with active safety including AEBS, LDWS and ESP. Each model also includes as standard, Brake Assist, Electronic Brake force Distribution, ABS 4-wheel disc brakes with an impressive total of six brake calipers (dual front calipers) and exhaust braking for superior stopping power. Brake wear indicators make managing replacement intervals easy.

FUSO







### LDWS LANE DEPARTURE WARNING SYSTEM

### ESP ELECTRONIC STABILITY PROGRAM

**SLIDE OUT** 

WITH ESP

**SLIDE OUT** 

# SURROUNDED BY SAFETY

10

- Advanced Emergency Braking System (AEBS)
- 2 Pedestrian Detection
- 3 Lane Departure Warning System (LDWS)
- 4 Electronic Stability Program (ESP) and Anti-Spin Regulator (ASR)
- 5 Driver and front-passenger airbags
- 6 3-point lap-sash seatbelts throughout
- 7 Hill start assist
- 8 Height adjustable LED headlights, for increased visibility
- **9** 4 emergency exits
- 10 Reversing camera, with the ability to support 4 additional cameras
- **11** Accelerator interlock and pre-warning buzzer, prevents the bus being driven with the passenger door open

7

(6)

3630 31 - 3630 80 -

9

(5)



## ALTHECOMFORM WITH NONE OF THE COMPROMISE

When it comes to comfort, naturally we think of air-conditioning, high-backed seats, ambient LED lighting and tinted windows. Whilst the Fuso Rosa provides its passengers with all these creature comforts, we know that nobody spends more time in a bus than the driver.

At Fuso, we've gone to great lengths to ensure our driver's cabin is uncluttered and ergonomically designed. With so much time spent behind the wheel, it's the little things that go a long way. Features such as the multi-direction adjustable driver's seat and steering wheel, easy to reach controls including a dash mounted gear-selector and floor mounted handbrake, a 4-speaker PA system and 7.0" touch screen multimedia unit.


Optimal forward visibility is achieved through the deep front windscreen and side-traffic visibility is enhanced via the signature transom window. And with a forward position automatic side-entry door, drivers have an unobstructed view as passengers board or alight from the vehicle.

These simple but significant features minimise driver fatigue and ensures a driver arrives at their destination as alert and safe as the passengers they're carrying.

### **DRIVER COMFORT**

- Multi-directional adjustable driver seat
- 3-way adjustable steering column
- Dash mounted gear selector
- 7-inch Multimedia SAT/NAV unit with Bluetooth and 3 years map upgrades
- PA System with 4 speakers
- Digital Climate Control
- Cruise Control
- Hill Start assist
- Independent Front Suspension for superior comfort and handling
- Rack & Pinion steering for precise steering input and smaller turning circle

#Available on Deluxe model



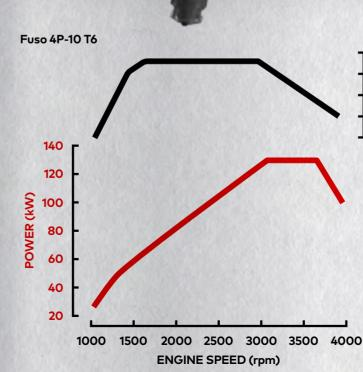
### **PASSENGER COMFORT**

- High-backed cloth seats with 3-point lap-sash seatbelts<sup>#</sup>
- Tinted windows
- LED overhead lighting
- Rear air-conditioning system with integrated roof vents located throughout cabin
- Full-length flat floor for easier movement through the cabin and compatibility with rear wheel-chair lift systems
- Electric swing out side entry door<sup>#</sup> or vacuum actuated bi-fold door




# CLEANER STRONGER LONGER

- Euro 6 compliant engine using SCR, DPF and EGR for clean running and lower emissions
- Class-leading power and torque across a wide rev range
- 129kW @ 2,840 3,500 / 430 Nm @ 1,600-2,860rpm
- Class-leading 15,000km service intervals and 5-year/200,000km warranty\*
- 6-speed Automated Manual Transmission for smoother shifts and flexible power delivery
- Ability to override AMT for preferred gear selection
- 5-speed Manual option available
- Piezo Fuel Injection System efficiently improves fuel economy and lowers emissions
- Variable geometry turbo with electronic feedback control improves torque delivery
- 100L Fuel Tank for longer range











#### GEAR BOX

- 6-speed Automated Manual Transmission for seamless shifting and acceleration
- 5-speed manual available

# WARRANTY

The Fuso Rosa is built to last, but if something does go wrong, you can be confident knowing that you're covered because Fuso is the first and only Japanese bus manufacturer to offer up to 5 year/200,000km warranty<sup>\*</sup> as standard.

YEAR WARRANTY\*

## SERVICE PLANS

When it comes to business, nobody likes unplanned expenses. Fuso Service Plans allow you to manage your finances upfront and gives you preferential pricing on genuine parts and labour at authorised Fuso Service Dealerships.

For even greater flexibility and peace of mind, we also offer Fixed Price Servicing. So not only do you enjoy extended 15,000km service intervals, there are no more surprises at the service desk!

### SERVICE PLANS

### **BEST BASIC**

Includes all scheduled servicing work for your vehicle as specified in the Fuso maintenance booklet, carried out to Fuso quality standards. Total flexibility allows you to select a time/kilometre structure that best suits your needs.

### COMPLETE

A full service package offering all-round protection. Complete covers all necessary repair and maintenance work including wearing parts, ensuring that your vehicle is always in the best condition.

MAINTENANCE	DRIVELINE REPAIRS	VEHICLE REPAIRS	WEARAND TEAR	
•	×	×	×	E
•	~	•	~	





## THE BEST VS THE REST

The Rosa has been Australia's best-selling light-duty bus for 16 years running, and it has the specs to back that claim up. Making sure your next bus ticks all these boxes will make sure your business and passengers are in the best bus.

FEATURES	THE ALL-NEW ROSA <sup>^</sup>	COMPETITOR
SAFETY		
AEBS/LDWS/ESP	✓ Yes	× No
PEDESTRIAN DETECTION	√ Yes	X No
AIRBAGS	✓ Driver and passenger	✓ Driver and passenger
ABS	✓ Yes	√ Yes
EXTERIOR CAMERAS	✓ Reverse + 4 Additional	Reverse
MULTIMEDIA + GPS	✓ 7.0-inch touch screen + DAB radio	6.1-inch
ENGINE		
POWER/TORQUE (KW/NM)	✓ 129/430	110/379
EMISSION STD	✓ Euro 6	Euro 5
TRANSMISSION	✓ 6-speed AMT / 5-speed manual	4-Speed auto / 5-speed manual
KEY SPECS		
SEATING CAPACITY	✓ 22 or 25	22 only
GVM (KG)	✓ 5900(22s)/6285(25s)	5540
TOWING CAPACITY (KG)	✓ 1615	1700
TURNING CIRCLE	✓ 12.8m(22s)/14.2m(25s)	13m
OWNERSHIP		
WARRANTY	✓ 5yr/200,000	5yr/160,000km*
SERVICE INTERVALS	✓ 15,000 km	10,000 km or 6 months
and a second second second second second		



CONTACT YOUR AUTHORISED LOCAL FUSO DEALER OR VISIT **FUSO.COM.AU** 

Information current as of NOV-2020.